Christmas Treasure Hunt

Explore inside and outside* and tick off how many of these items you can find!







Thrive Christmas Selfie Props

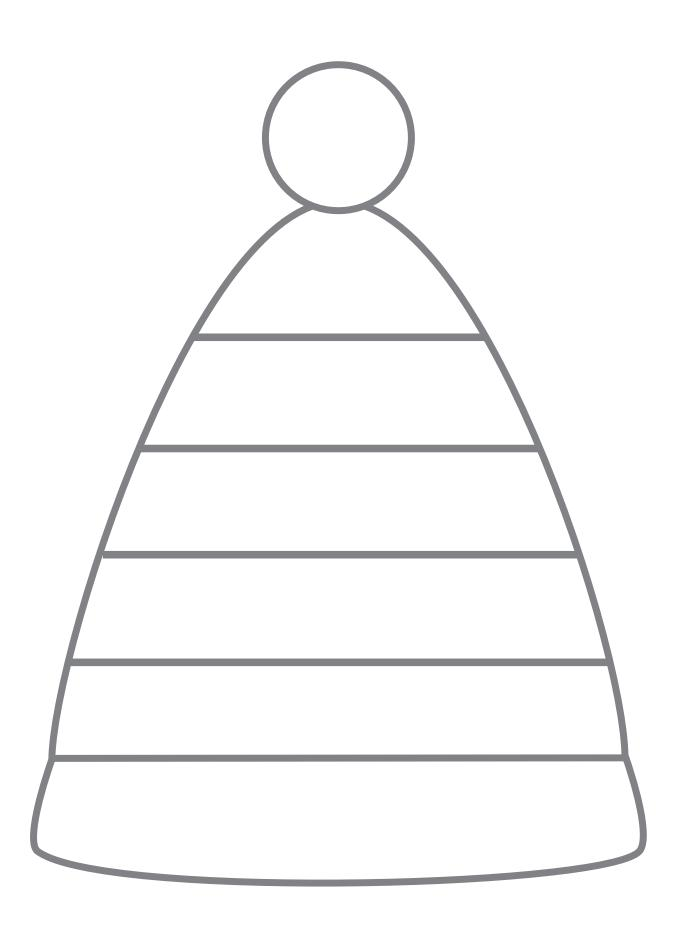
You will need


- · A4 thick paper or card
- A pair of scissors
- · Lollipop sticks or similar
- · Any craft items you want to use to decorate

Steps

- 1. Print the selfie props on to A4 thick paper or card.
- 2. Carefully cut the around the shape outline.
- 2. Hand out to your group, get creative and decorate!
- 4. When the props are finished, attach the stick with strong glue or sellotape.
- 5. Take selfies with your creations, share them on social media and tag @ThriveApproach, or email them to the Thrive elves at socialmedia@thriveapproach.com

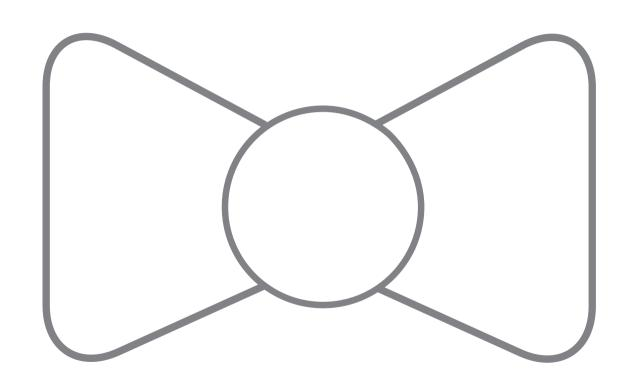






















Thrive Christmas Tree Decorations

You will need


- A4 thick paper or card
- A pair of scissors
- String or ribbon
- · Any craft items you want to use to decorate


Steps

- 1. Print the decorations on to A4 thick paper or card.
- 2. Cut along the dotted lines and punch a hole where the circles are on each template.
- 3. Hand out to your group, get creative and decorate!
- 4. When the decorations are finished, carefully cut the around the shape outline.
- 5. Thread string or ribbon through the hole and hang your decorations for everyone to enjoy.
- 6. Take pictures of your Christmas creations, share them on social media and tag @ThriveApproach, or email them to the Thrive elves at socialmedia@thriveapproach.com









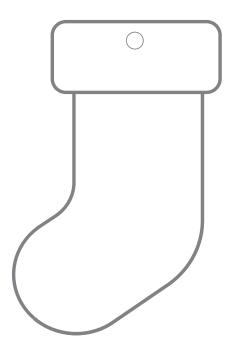


 \gg










 \gg



Merry Christmas







See
you
soon!

FPLINE TELESTORY CHILD THE PROPERTY OF THE PRO	FPLIACE FILE OF THE PROPERTY O
FPLINE FILL COMPANY CHILD COMP	FPLIACE For the state of the control